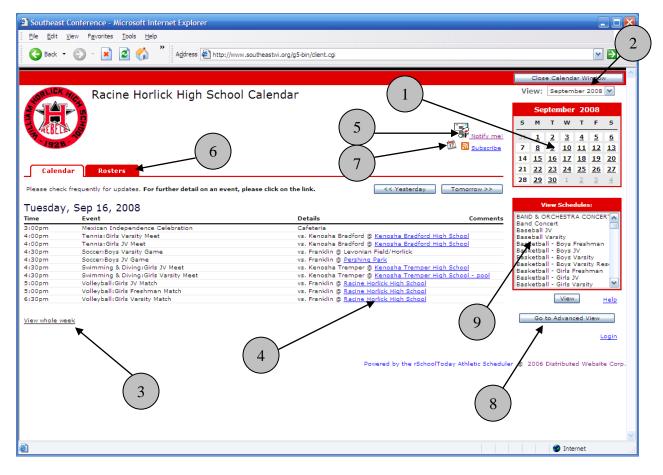
Morris Hills Athletic Schedule User Guide

As of September 1, 2011, Morris Hills High School will use the rSchoolToday[™] Activity Scheduler for our Athletic Calendar as it provides significant advantages to our school community. Because it is Web-based, we can provide you instant access to the most up-to-date information at all times. All changes are reflected instantly to you as soon as they are made. Here are some of the key features:



The Calendar will provide an instant view of all activity on today's date. Other features:

- 1. Click on any date within the month and see the activities for that day
- 2. Jump to any month in one click
- 3. One click here to view the whole week
- 4. Locations can be links that open to printable maps and directions to that location
- 5. Notify Me! You can set yourself up for automatic email reminders or text messages to your cell phone before any activity or with any changes to any schedules. (See #10 below for details).
- 6. The latest rosters and scores can be available right from these calendar tabs.
- 7. You can subscribe to schedules using RSS. This lets you push every day's events to your smart phone or personal calendar.
- 8. You can get detailed reports by location, by gender, by level, etc. from the Advanced View.
- 9. You can get the latest complete schedules for any activity. Click on the schedule you want and then click **View**.

Notes about View Schedules (item #9):

You can also hold down the 'control' key on your computer keyboard and click all the schedules you want to see, then click the **View** button. For Mac users it is the open-Apple key.

If you have a pop-up blocker on your computer, the first time you try to view a schedule, it may not open up. You will need to allow pop-ups from this site. With most blockers, closing the window that says "loading..." generally shows you a light yellow bar across the top of the screen that notifies you of the pop-up being blocked. If there is no

View Schedules: Alpine Skiing Varsity AP Testing Week Band Concert Baseball 10A Baseball 9A Baseball 9A Baseball 9B Baseball JV Baseball Varsity Basic Standard Testing Basketball - Boys 10A Basketball - Boys 9A

11

immediate choice in that bar to "always allow pop-ups from this site," you can usually rightclick on that yellow bar and then choose "always allow pop-ups from this site." This is a onetime set-up. If you still can't view schedules, please consult with someone who knows how to use the specific pop-up blocker you have.

When viewing Schedules:

After you click on View Schedule, you have many options:

http://www.l	akeconference.org - C	Calendar Repo	ort - Microsoft Internet Explorer		
		Lakevil	le North	Subscribe Download Close Print Email this Download Change View: Date condensed M	
Date	Туре	Time	Opponent	Location	
Baseball B	Boys Varsity Sc	hedule (as of 07-28-08)		
06-12-08	State Tournamen	t TBD	Away vs. MSHSL	Midway Stadium	
06-13-08	State Finals	TBD	Away vs. MSHSL	Midway Stadium	
04-02-09	Game	4:15PM	Away vs. Apple Valley	Apple Valley H.S.	
04-06-09	Bye	TBD			
04-08-09	Game	4:15PM	Kennedy	Lakeville North (13)	
04-09-09	Game	4:15PM	Away vs. Chaska	Athletic Park - C	
04-13-09	Game	4:15PM	Eagan High School	Lakeville North (14)	
04-15-09	Game	4:15PM	Away vs. Burnsville Senior High School	Alimagnate Park	
04-16-09	Game	4:15PM	Eden Prairie	Lakeville North	
04-20-09	Game	4:15PM	Away vs. Jefferson	Dred Scott Fields	
04-22-09	Game	4:15PM	Eastview	Lakeville North	
04-23-09	Game	4:15PM	Apple Valley	Lakeville North	
04-27-09	Bye	TBD			
04-29-09	Game	4:15PM	Rosemount	Lakeville North	
04-30-09	Game	4:15PM	Away vs. Kennedy	Haddox Field	
05-04-09	Game	4:15PM	Chaska	Lakeville North	
)				🌍 Internet	

10) You can print schedules

11) Email schedules to a relative. This sends a link with the latest version of the schedule. You can also attach a file of the schedule but its best <u>not</u> to include attachments, since the link in these emails is ALWAYS the MOST up-to-date information and the recipient can then choose to print or download, or export, etc.

12) Subscribe to schedules. This will let you get real time updates of any schedule changes pushed to your iPhone, iPod Touch, Droid, iPad, Outlook, etc.

13) Download a file of schedules to various file formats.

14) You can use this dropdown to choose multiple ways to view the schedules, including the classic Month view.

rSchoolToday[™]

NOTIFY ME! Automatic notifications and reminders.

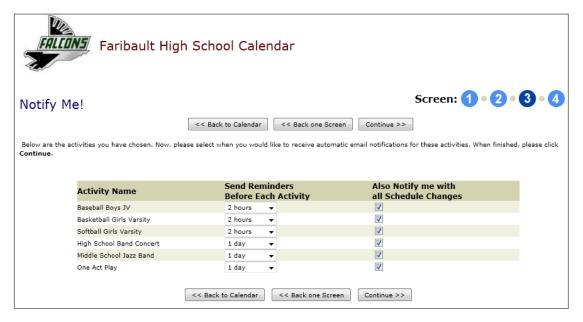
One of the most helpful features of the Calendar is the "Notify Me" function. If you click "Notify Me" from the main calendar screen (see #5 above), you can get text messages to your cell phone or email notifications for both reminders before events and any schedule changes.

First, choose which competitive activities you want by checking them off on the list on the screen below, then clicking **Continue** >> to move to a list of all other "non-competitive" school activities

published on the calendar.

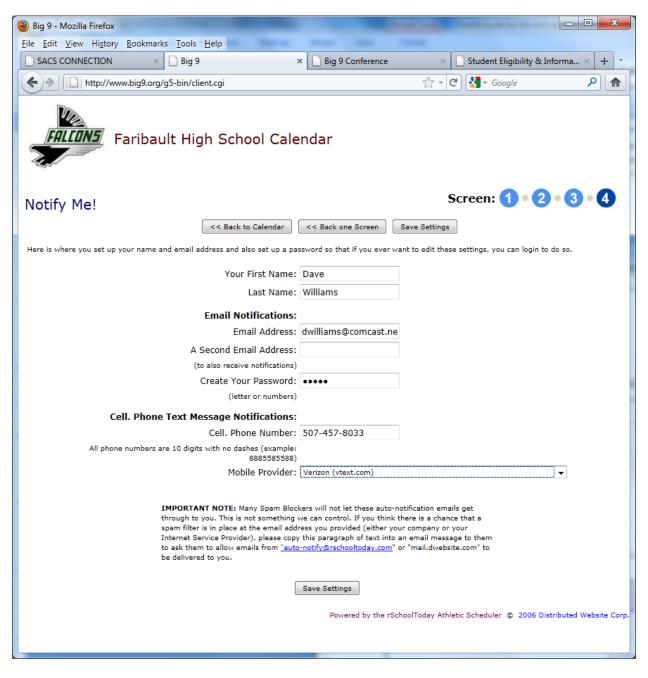
Notify Me!	Screen: 1 • 2 • 3 • 4				
< Back to Calendar	Returning Users Login Here Continue >>				
Welcome! You can set yourself up to receive automatic email notifications for any activities or changes to activity schedules. Check off any of the activities below that you would like to receive email notifications for schedule changes or to remind you about the start of the event. When finished selecting, click Continue.					
Adaptive Hockey - MH ALL 10A	Soccer Boys 9A				
Alpine Skiing Boys All	Soccer Boys 9B				
Alpine Skiing Girls All	Soccer Boys JV				
Baseball Boys Varsity	Soccer Boys Varsity				
Basketball Boys 10A	Soccer Girls 10A				
Basketball Boys 9A	Soccer Girls 9A				
Basketball Boys 9B	Soccer Girls 9B				
Basketball Boys JV	Soccer Girls JV				
Basketball Boys Varsity	Soccer Girls Varsity				

Then, click **Continue** to choose if and when to get reminders before each of your chosen activities (optional). MOST importantly, check off the box for each that says "**Also Notify Me with all Schedule Changes.**" Then click **Continue**...



The last step is to add your name, and if you would like email notifications, add your email address (and you can add a 2nd email if you like). If you would like text messages to your cell phone, add in your cell phone number and mobile carrier from the dropdown menu.

You can also set up a password so you can login in the future and change these settings. When completed, click **Save Settings** and you are finished!



We hope you find the Calendar beneficial and look forward to your feedback!

If you have questions, please contact rSchoolToday directly and they will assist you. They can be reached at: support@rschooltoday.com from 7am-10pm M-F Central time.